

Oded Stark, Walter Hyll, and Doris A. Behrens

Number

135

Gauging the potential for social unrest

ZEF – Discussion Papers on Development Policy Bonn, September 2009 The CENTER FOR DEVELOPMENT RESEARCH (ZEF) was established in 1995 as an international, interdisciplinary research institute at the University of Bonn. Research and teaching at ZEF aims to contribute to resolving political, economic and ecological development problems. ZEF closely cooperates with national and international partners in research and development organizations. For information, see: http://www.zef.de.

ZEF – DISCUSSION PAPERS ON DEVELOPMENT POLICY are intended to stimulate discussion among researchers, practitioners and policy makers on current and emerging development issues. Each paper has been exposed to an internal discussion within the Center for Development Research (ZEF) and an external review. The papers mostly reflect work in progress.

Oded Stark, Walter Hyll, and Doris A. Behrens. Gauging the potential for social unrest, ZEF- Discussion Papers On Development Policy No. 135, Center for Development Research, Bonn, September 2009, pp. 14.

ISSN: 1436-9931

Published by: Zentrum für Entwicklungsforschung (ZEF) Center for Development Research Walter-Flex-Strasse 3 D – 53113 Bonn Germany Phone: +49-228-73-1861 Fax: +49-228-73-1869 E-Mail: zef@uni-bonn.de http://www.zef.de

The authors:

Oded Stark, Universities of Bonn, Klagenfurt, and Vienna; Warsaw University; Warsaw School of Economics. Contact: ostark@uni-bonn.de Walter Hyll, University of Klagenfurt. Contact: walter.hyll@uni-klu.ac.at Doris A. Behrens, University of Klagenfurt; Vienna University of Technology. Contact: doris.behrens@uni-klu.ac.at

Contents

Acknow	wledgements	
Abstra	ct	1
Kurzfa	ssung	2
1	Introduction	3
2	A measure of total relative deprivation, and a measure of polarization	6
2.1	Measuring total relative deprivation	6
2.2	Measuring polarization	7
3	The <i>P</i> index and the <i>TRD</i> index as sensors of PSU: three scenarios	8
	Scenario 1: Income redistribution from the poorer members of a population to	
	the richer members of the population	8
	Scenario 2: The poor catch up	9
	Scenario 3: Biased income growth	11
4	Conclusion	13
Refere	nces	14

List of Figures

Figure 1: Change of the *P* index, upon income redistribution from $I_0 = \{3,3,3,4,6,7\}$ to $I_1 = \{2,2,2,2,9,9\}$, as a function of $\alpha \in [1,1.6]$ 9 Figure 2: Change of the *P* index, upon income redistribution from $I_0 = \{2,2,2,3,3,10,10\}$ to $I_1 = \{3,3,3,3,3,10,10\}$, as a function of $\alpha \in [1,1.6]$ 10

Figure 3: Change of the *P* index, upon revision of the income distribution

from
$$I_0^t = \{2, 3, 6, 7\}$$
 to $I_1^{t+1} = \{5, 5, 8, 8\}$, as a function of $\alpha \in [1, 1.6]$ 11

Acknowledgements

We are indebted to William F. Shughart II for enlightening comments, large and small.

Abstract

It stands to reason that social unrest does not erupt out of the blue. Although there are a great many reasons why social dismay might descend into social disorder, only few yardsticks or indices can plausibly be used to gauge the potential for social unrest (PSU). If policy makers want to undertake public action to prevent social dismay escalating into social disruption, they obviously need to draw on practical sensors. This paper assesses critically the adequacy of two such measures, the polarization (P) index, and the total relative deprivation (TRD) index. The paper proposes a tentative guide to selecting between these two measures. A review of three stylized scenarios suggests that, where income redistributions reduce the number of distinct income groups, and when each group is characterized by a strong sense of within-group identity, the P index surpasses the TRD index as a basis for predicting PSU. When the within-group identification is weak, however, it is better to use the TRD index to predict PSU.

Kurzfassung

Unruhen entstehen nicht aus heiterem Himmel. Obwohl es viele Gründe dafür gibt, dass soziale Unzufriedenheit zu Unruhen führt, existieren nur wenige Maßstäbe oder Indizes um das "Potenzial für Unruhen" (PSU) zu messen. Wenn Entscheidungsträger Maßnahmen ergreifen wollen um die Eskalation sozialer Unzufriedenheit in Unruhen zu verhindern, ist es notwendig, dass sie auf geeignete Sensoren zurückgreifen können. In dieser Arbeit werden zwei solche Indikatoren kritisch bewertet; der Polarisierungsindex (*P*), sowie der relative Deprivationsindex (*TRD*). Dieser Beitrag liefert Aufschluss über die Verwendbarkeit der beiden Indizes. Auf Basis dreier stilisierter Szenarien kommen die Autoren zu dem Schluss, dass der *P*-Index dem *TRD*-Index für eine PSU-Prognose vorzuziehen ist, wenn Einkommensumverteilungen die Anzahl unterschiedlicher Einkommensgruppen reduzieren und jede Gruppe durch eine starke Gruppenidentität charakterisiert ist. Wenn die Identifikation eines Individuums mit einer Gruppe jedoch schwach ausgeprägt ist, empfiehlt sich der *TRD*-Index zur PSU-Prognose.

1 Introduction

Even highly developed economies can face the prospect of social unrest. Think of the December 2008 events in Greece, or recall the riots that erupted in November 2005 and November 2007 in the poor neighborhoods of Paris. Usually, social turbulence does not appear out of the blue. It goes without saying that any responsible government will seek to identify the potential for social unrest (PSU) as early as possible, allowing it to take steps to nip it in the bud. What indicator could inform a government that social unrest is brewing? It is quite natural to expect that an early-warning measure could draw on, or incorporate, income inequality.¹

An intriguing body of empirical research seeks to find out what foments ethnic strife, violent conflicts, civil wars, and terrorism. The obvious objective of this body of work is enable governments to address the origins of social unrest and civil strife. If, for example, as Basuchoudhary and Shughart (forthcoming) find, economic freedoms and property rights significantly reduce the likelihood that terrorism will emerge, governments will want to promote economic liberties and market-friendly institutions. Clearly, tensions and potentials need to be measured. Our present inquiry thus complements the said empirical research in that we study ways to measure PSU rather than explore its root causes. Measuring tensions is a helpful tool in a drive to reduce tensions.

Following Runciman (1966), a measure of an individual's social dismay was developed by Yitzhaki (1979), and subsequently axiomatized by Bossert and D'Ambrosio (2006). In line with a rich sociology literature, the measure was termed "relative deprivation," and was shown to be equal to the fraction of people earning more than the individual times their mean excess income. The sum of the relative deprivation of all the individuals in a population yields the population's "total relative deprivation" (*TRD*). This index can serve as a proxy for the "aggregated degree of discontent" of a population and could thus be used to measure PSU, since for any individual, an increase in the income of any higher income earner results in greater relative deprivation (even when the individual's rank in the hierarchy of incomes remains unchanged), and for any individual (except the richest), a decline in the number of earners of

¹ Income inequality is also used as a key independent variable in investigating a stark form of social disruption - crime. For instance, Choe (2008) finds that income inequality impacts strongly and positively on the incidence of burglary and robbery.

lower incomes results in more relative deprivation (even when the number of higher income earners and their incomes remain unchanged).

A second possible indicator that could be used to measure PSU is the "polarization" (P) index (Esteban and Ray, 1994, and Duclos et al., 2004). Designed as a means of identifying the likely emergence of the tension between heterogeneous groups, polarization is taken to arise from the simultaneous sensing of within-group identity (or intra-group homogeneity), and between-group alienation (or inter-group heterogeneity): an individual's degree of within-group identification increases with the number of individuals who share the same "fate," when fate is measured in terms of income. The intensity of the within-group identification then depends on the number of individuals who share the same level of income. The feeling of alienation of a homogenous group towards another homogeneous group is measured by the difference in incomes between the two groups. Specifically, Esteban and Ray (1994) proceed as follows: they calculate the sum of a group's income differences from all other income groups (the alienation component of the measure). Summing up over all income groups yields the P index. A fall in the number of income groups and a rise in the income inequality between the groups will both increase P.

In section 2 we present these two measures, and in section 3 we evaluate their usefulness as predictors of PSU.² In particular, we seek to find out under which conditions the two measures point in the same direction, and whether, as predictors of PSU, one of the measures is preferable to the other.³ To this end, we analyze income changes in three stylized scenarios. From Esteban and Ray (1994: 821) and Duclos et al. (2004: 1738) we know that the standard inequality measures may fail to generate admissible indicators of PSU in cases in which the *P* index succeeds. We find, however, that while the *P* index might indeed serve as a helpful sensor of PSU in some settings, in others its predictive power is poor. If policy design and implementation were cost-free, policy makers could safely act upon the more "pessimistic" of the two measures. Since implementation of policy measures is resource-intensive, there is a need

² The need to resort to measures such as the *P* index and the *TRD* index stems from standard inequality measures falling short of the required sensitivity for predicting PSU. Consider, for example, the Gini coefficient. Let an income distribution change from $I_A = \{2,3,35\}$ to $I_B = \{3,3,45\}$. Whereas the Gini coefficient registers a decline (the Gini coefficient changes from Gini(I_A) = 0.550 to Gini(I_B) = 0.549), the *TRD* index is rising (from *TRD*(I_A) = 22 to *TRD*(I_B) = 28) as there is more disgruntlement in population I_B than in population I_A .

³ In this paper we do not address the issue of the conversion or the translation of PSU into actual social unrest. This issue requires a separate analysis. But it is unlikely that social disorder will occur in the absence of PSU. In discussing stylized scenarios of income redistribution and biased income growth we seek to highlight the change in PSU rather than its likely manifestation.

to choose. We conclude that when the within-group identification is known to be strong, the P index is superior to the TRD index. When there is reason to believe that the within-group identification is weak, it is better to use the TRD index. Brief summary and concluding remarks are presented in section 4.

2 A measure of total relative deprivation, and a measure of polarization

2.1 Measuring total relative deprivation

Drawing on four requirements presented by Runciman (1966), which together result in the sensing of relative deprivation, Yitzhaki (1979) derived a measure of the relative deprivation of an individual, *RD*. Let the incomes, y_i , of *n* distinct income groups in a population be ranked from the lowest to the highest, $y_1 < y_2 < ... < y_n$, and let π_i , i = 1,...,n, denote the number of individuals earning income y_i . Then, the *RD* sensed by an individual whose income is y_i is defined as

$$RD(y_i) \equiv \left(\sum_{i=1}^n \pi_i\right)^{-1} \sum_{j=i+1}^n \pi_j (y_j - y_i), \qquad (1)$$

where it is understood that $RD(y_n) = 0$; irrespective of his (their) level of income y_n , the individual(s) earning the highest income in the population does (do) not experience any relative deprivation.

Let $F(y_i)$, i = 1,...,n, be the fraction of those in the population whose incomes are smaller than or equal to y_i . Then it can be shown that

$$RD(y_i) = [1 - F(y_i)] \cdot E(y - y_i | y > y_i),$$
(2)

that is, the relative deprivation of an individual whose income is y_i is the fraction of those in the population whose incomes are higher than y_i times their mean excess income.⁴

The sum of the levels of relative deprivation of all the individuals in a population yields the population's total relative deprivation

$$TRD \equiv \sum_{i=1}^{n} RD(y_i) = \left(\sum_{i=1}^{n} \pi_i\right)^{-1} \sum_{i=1}^{n-1} \sum_{j=i+1}^{n} \pi_j \pi_j (y_j - y_i).$$
(3)

⁴ For a succinct proof of (2), see Stark (2006).

We use *TRD* as a measure of social dismay, and we consider it a useful tool for predicting PSU.

2.2 Measuring polarization

Drawing on four axioms, Esteban and Ray (1994) derived a measure of polarization for the case of a discrete income distribution. Their P index is defined as follows:

$$P = K \sum_{i=1}^{n} \sum_{j=1}^{n} \pi_i^{1+\alpha} \pi_j |\ln y_i - \ln y_j|, \qquad (4)$$

where, as in (1), π_i , i = 1, ..., n, is the number of individuals in the population earning income y_i , and K > 0 is some constant. The degree of "polarization sensitivity," α , is set between 1 and 1.6 (Esteban and Ray 1994: 841, Theorem 3).

The parameter α determines the magnitude of the identification component of the measure (the degree, or the intensity, of sensing within-group identity) and serves as a means of placing more "weight" on the *identification component*, $\pi_i^{1+\alpha}$, than on the *alienation component*, $\pi_j |\ln y_i - \ln y_j|$. If α is "low" (close to 1), the within-group identification component plays a smaller role than when α is "high" (close to 1.6), and the alienation between groups is more pronounced. Conversely, if α is "high," the within-group identification component is relatively important, and the alienation between income groups plays a minor role in determining the *P* index.

Since *K* is an arbitrary positive constant, for mathematical convenience we set $K = (\sum_{i=1}^{n} \pi_i)^{-(1+\alpha)}$, which enables us to rewrite (4) as

$$P = \left(\sum_{i=1}^{n} \pi_{i}\right)^{-(1+\alpha)} \sum_{i=1}^{n} \sum_{j=1}^{n} \pi_{i}^{1+\alpha} \pi_{j} \left| \ln y_{i} - \ln y_{j} \right| .^{5}$$
(5)

In the remainder of this paper we use (5) to calculate (changes in) the *P* index.

⁵ When $K = (\sum_{i=1}^{n} \pi_i)^{-(1+\alpha)}$, both the *TRD* index and the *P* index exhibit population homogeneity of degree one.

3 The *P* index and the *TRD* index as sensors of PSU: three scenarios

We evaluate the usefulness of the *P* and *TRD* indices as tools for predicting PSU, and we ask under which conditions the two measures are on par. To this end, we present three stylized scenarios. We argue that it is the *sign of the change* in the value of the *P* index and the *sign of the change* in the value of the *TRD* index that should be of interest, since an increase (decrease) in an index reflects, or indicates, an increase (decrease) in PSU. Changes in the values of the *P* and *TRD* indices could be brought about by a variety of processes.

Scenario 1: Income redistribution from the poorer members of a population to the richer members of the population

Let the income distribution be $I_0 = \{3,3,3,4,6,7\}$. Suppose that some of the income of the four lowest income earners is shifted to the two highest income earners, such that the resulting income distribution is $I_1 = \{2,2,2,2,9,9\}$. That is, while keeping aggregate income intact, the poorest individuals in the population lose income, whereas the richest gain.

The P index. The alienation component of the index increases. The identification component increases too (because instead of two small "groups" of low income earners, $\{3,3,3\}$ and $\{4\}$, there is now a larger group of low income earners, $\{2,2,2,2\}$, and instead of two high income "groups," $\{6\}$ and $\{7\}$, there is now a single group of high income earners $\{9,9\}$). Thus, upon reducing the number of income groups, the identification component of the *P* index increases, and simultaneously, upon stretching the difference between income groups, the alienation component increases. Therefore, use of the *P* index predicts an increase in PSU. Figure 1 illustrates this outcome for alternative degrees of the polarization sensitivity α .

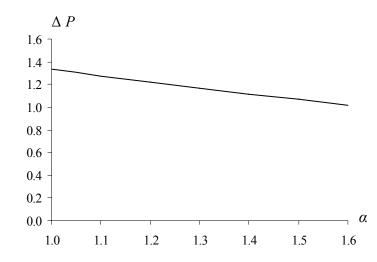


Figure 1: Change of the *P* index, upon income redistribution from $I_0 = \{3,3,3,4,6,7\}$ to $I_1 = \{2,2,2,2,9,9\}$, as a function of $\alpha \in [1,1.6]$

The TRD index. The four poorer income earners, $\{3,3,3\}$ and $\{4\}$, experience an increase in their relative deprivation, which by far outweighs the reduction in the relative deprivation of the individual with the pre-redistribution income $\{6\}$. The richest individual did not, and continues not to, sense any social dismay. Therefore, upon the shift from $I_0 = \{3,3,3,4,6,7\}$ to $I_1 = \{2,2,2,2,2,9,9\}$, the *TRD* index increases: $TRD(I_1) = 56/6 = 9.3 > TRD(I_0) = 30/6 = 5$. Use of the *TRD* index then predicts an increase in PSU.

In conclusion: when the alienation component of the P index and the identification component of the P index simultaneously increase (decrease), then the TRD index will also increase (decrease). Therefore, a PSU guidance based on the P index is on par with that which is based on the TRD index. For the purpose of predicting the direction of the change in PSU, one measure is as good as the other.

Scenario 2: The poor catch up

Consider an income distribution $I_0 = \{2, 2, 2, 3, 3, 10, 10\}$. Suppose that the poorest individuals catch up with the middle income individuals, such that the resulting income distribution is $I_1 = \{3, 3, 3, 3, 3, 10, 10\}$.

The P index. The alienation component of the P index decreases, because the individuals who earned income 2 now earn income 3. The identification component of the P index increases,

however, because instead of two small low income groups, $\{2,2,2\}$ and $\{3,3\}$, we have one large homogeneous low income group, $\{3,3,3,3,3\}$, exhibiting a higher degree of within-group identity than $\{2,2,2\}$ or $\{3,3\}$. The identification component and the alienation component thus point in opposite directions. Since in this case the identification component outweighs the alienation component, a prediction based on the *P* index points to a rising PSU. Figure 2 illustrates.

The TRD index. Upon a shift from $I_0 = \{2, 2, 2, 3, 3, 10, 10\}$ to $I_1 = \{3, 3, 3, 3, 3, 3, 10, 10\}$, the *TRD* index declines: $TRD(I_1) = 70/7 = 10 < TRD(I_0) = 82/7 = 11.7$. Following the improvement in their income situation, the three poorest individuals perceive a decrease in social dismay; for each, relative deprivation decreases (from 18/7 to 14/7). The other individuals are not affected by the income change. Hence, the change in the *TRD* index points to a decline in PSU.

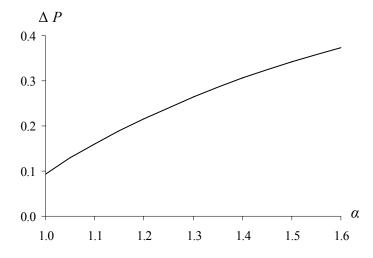


Figure 2: Change of the *P* index, upon income redistribution from $I_0 = \{2, 2, 2, 3, 3, 10, 10\}$ to $I_1 = \{3, 3, 3, 3, 3, 10, 10\}$, as a function of $\alpha \in [1, 1.6]$

In conclusion: if the change in the P index and the change in the TRD index point in opposite directions, and if there are grounds for believing that the underlying environment is characterized by a high degree of intra-group identification, the "advice" of the P index should be attended to. If, however, there are grounds for believing that the intensity of the within-group identification is negligible, then the signal emitted by the change in the TRD index should carry the day.

Scenario 3: Biased income growth

Consider four individuals at two points in time: t, when the income distribution is $I_0^t = \{2,3,6,7\}$, and t+1, when the income distribution is $I_1^{t+1} = \{5,5,8,8\}$. That is, in time, all the individuals earn more, yet by different amounts.

The P index. On the one hand, the alienation component of the *P* index decreases, since income groups converge. On the other hand, the reduction in the number of income groups leads to an increase in the identification component of the *P* index. In this case, though, neither the alienation component nor the identification component outweighs the other for all admissible values of α : when the value of α is lower than approximately 1.25, the shift from $I_0^t = \{2,3,6,7\}$ to $I_1^{t+1} = \{5,5,8,8\}$ results in a decline of the *P* index. When the value of α is higher than approximately 1.25, the *P* index increases. Thus, a prediction based on the *P* index critically depends on additional information about the "degree or intensity of polarization" which is embodied in the parameter α . ⁶ Figure 3 illustrates.

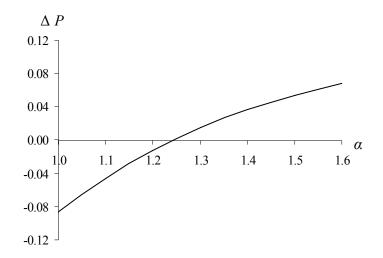


Figure 3: Change of the *P* index, upon revision of the income distribution from $I_0^t = \{2, 3, 6, 7\}$ to $I_1^{t+1} = \{5, 5, 8, 8\}$, as a function of $\alpha \in [1, 1.6]$

The TRD index. Intuitively, with wealthier individuals all around, PSU could be expected to register a decline. The *TRD* index changes in line with this intuition: $TRD(I_1^{t+1}) = 12/4 = 3$ $< TRD(I_0^t) = 18/4 = 4.5$. For no individual does the fraction of those who earn more increase, and for all the individuals, except the richest, the mean excess income of those who earn more

⁶ Esteban and Ray (1994) do not specify how to convert the "degree of within-group identification" into a specific α value.

decreases. Therefore, each individual's relative deprivation (except that of the richest) declines. Thus, a *TRD*-based prediction of the change in PSU is that PSU declines.

In conclusion: if in the wake of biased income growth a population exhibits an intensified degree of within-group identification, and if a policy maker considers α to be close to 1.6, then the *P* index will guide the policy maker differently from the *TRD* index. Knowing in this case that $\alpha \ge 1$ is insufficient for the *P* index to increase. Without concrete information about the intensity of the within-group identification and an explicit procedure for transforming that information into an α value, the *P* index cannot tell us unequivocally whether PSU increases or decreases when income growth is biased. The *TRD* index, however, can.

4 Conclusion

Groping for indices that could serve as possible advance warnings of looming social unrest, we reviewed stylized scenarios in which changes in the *P* index and in the *TRD* index point in the same direction or in opposite directions. For a population of a given size, this review suggests that as long as the alienation component and the identification component of the Pindex rise or fall simultaneously, the sign of the change in the *P* index is in accord with the sign of the change in the *TRD* index (cf. scenario 1). When the sign of the change in the *P* index is the same as the sign of the change in the TRD index, either of the two indices will do as a predictor of PSU. However, as illustrated by scenario 2, the changes in the two indices may well yield conflicting predictions. If an income redistribution results in fewer distinct income groups assuming that each group is characterized by a strong sense of within-group identity - the P index appears to be better than the *TRD* index as a tool for predicting PSU. When the alienation component and the identification component of the P index point in opposite directions, the Pindex can lack the consistency (hence reliability) conferred by the TRD index (cf. scenario 3): the fact that depending on the magnitude of α (the parameter representing the intensity of within-group identification) the change in the *P* index can exhibit a sign reversal, hinders the applicability of the index, especially when policy makers have little to rely on in assessing the magnitude of α . When the policy maker knows the true value of α , and when this value is larger than one, the *P* index can be more potent than the *TRD* index. Refer again to scenario 3. In the wake of biased income growth, the population becomes highly polarized, which could lead to an increase in PSU (when alienation surpasses a certain threshold). The *TRD* index is not capable of capturing tensions of this type. Being aware that α is "large" in and by itself is insufficient to guarantee that drawing upon the *P* index will yield a clear-cut prediction of PSU. In sum, when the possibility of strong within-group identification can be ruled out, we are inclined to resort to the *TRD* index as a basis for predicting PSU.

If policy design and policy implementation were cost-free, we would conclude that policy makers should "follow the advice of the more pessimistic of the two signals." Since implementing policy measures is resource intensive, a choice needs to be made. We have sought to help guide this choice.

References

- Basuchoudhary, A., & Shughart, W.F. II (forthcoming). On ethnic conflict and the origins of transnational terrorism. *Defence and Peace Economics*.
- Bossert, W., & D'Ambrosio, C. (2006). Reference groups and individual deprivation. *Economics Letters*, 90, 421–426.
- Choe, J. (2008). Income inequality and crime in the United States. *Economics Letters*, 101, 31–33.
- Duclos, J.-Y., Esteban, J., & Ray, D. (2004). Polarization: concepts, measurement, estimation. *Econometrica*, 72, 1737–1772.
- Esteban, J., & Ray, D. (1994). On the measurement of polarization. *Econometrica*, 62, 819–852.
- Runciman, W.G. (1966). *Relative deprivation and social justice: a study of attitudes to social inequality in twentieth-century England*. Berkeley: University of California Press.
- Stark, O. (2006). Inequality and migration: a behavioral link. *Economics Letters*, 91, 146–152.
- Yitzhaki, S. (1979). Relative deprivation and the Gini coefficient. Quarterly Journal of Economics, 93, 321-324.

The following papers have been published so far:

No. 1	Ulrike Grote, Arnab Basu, Diana Weinhold	Child Labor and the International Policy Debate Zentrum für Entwicklungsforschung (ZEF), Bonn, September 1998, pp. 47.
No. 2	Patrick Webb, Maria Iskandarani	Water Insecurity and the Poor: Issues and Research Needs Zentrum für Entwicklungsforschung (ZEF), Bonn, Oktober 1998, pp. 66.
No. 3	Matin Qaim, Joachim von Braun	Crop Biotechnology in Developing Countries: A Conceptual Framework for Ex Ante Economic Analyses Zentrum für Entwicklungsforschung (ZEF), Bonn, November 1998, pp. 24.
No. 4	Sabine Seibel, Romeo Bertolini, Dietrich Müller-Falcke	Informations- und Kommunikationstechnologien in Entwicklungsländern Zentrum für Entwicklungsforschung (ZEF), Bonn, January 1999, pp. 50.
No. 5	Jean-Jacques Dethier	Governance and Economic Performance: A Survey Zentrum für Entwicklungsforschung (ZEF), Bonn, April 1999, pp. 62.
No. 6	Mingzhi Sheng	Lebensmittelhandel und Konsumtrends in China Zentrum für Entwicklungsforschung (ZEF), Bonn, May 1999, pp. 57.
No. 7	Arjun Bedi	The Role of Information and Communication Technologies in Economic Development – A Partial Survey Zentrum für Entwicklungsforschung (ZEF), Bonn, May 1999, pp. 42.
No. 8	Abdul Bayes, Joachim von Braun, Rasheda Akhter	Village Pay Phones and Poverty Reduction: Insights from a Grameen Bank Initiative in Bangladesh Zentrum für Entwicklungsforschung (ZEF), Bonn, June 1999, pp. 47.
No. 9	Johannes Jütting	Strengthening Social Security Systems in Rural Areas of Developing Countries Zentrum für Entwicklungsforschung (ZEF), Bonn, June 1999, pp. 44.
No. 10	Mamdouh Nasr	Assessing Desertification and Water Harvesting in the Middle East and North Africa: Policy Implications Zentrum für Entwicklungsforschung (ZEF), Bonn, July 1999, pp. 59.
No. 11	Oded Stark, Yong Wang	Externalities, Human Capital Formation and Corrective Migration Policy Zentrum für Entwicklungsforschung (ZEF), Bonn, August 1999, pp. 17.

No. 12	John Msuya	Nutrition Improvement Projects in Tanzania: Appropriate Choice of Institutions Matters Zentrum für Entwicklungsforschung (ZEF), Bonn, August 1999, pp. 36.
No. 13	Liu Junhai	Legal Reforms in China Zentrum für Entwicklungsforschung (ZEF), Bonn, August 1999, pp. 90.
No. 14	Lukas Menkhoff	Bad Banking in Thailand? An Empirical Analysis of Macro Indicators Zentrum für Entwicklungsforschung (ZEF), Bonn, August 1999, pp. 38.
No. 15	Kaushalesh Lal	Information Technology and Exports: A Case Study of Indian Garments Manufacturing Enterprises Zentrum für Entwicklungsforschung (ZEF), Bonn, August 1999, pp. 24.
No. 16	Detlef Virchow	Spending on Conservation of Plant Genetic Resources for Food and Agriculture: How much and how efficient? Zentrum für Entwicklungsforschung (ZEF), Bonn, September 1999, pp. 37.
No. 17	Arnulf Heuermann	Die Bedeutung von Telekommunikationsdiensten für wirtschaftliches Wachstum Zentrum für Entwicklungsforschung (ZEF), Bonn, September 1999, pp. 33.
No. 18	Ulrike Grote, Arnab Basu, Nancy Chau	The International Debate and Economic Consequences of Eco-Labeling Zentrum für Entwicklungsforschung (ZEF), Bonn, September 1999, pp. 37.
No. 19	Manfred Zeller	Towards Enhancing the Role of Microfinance for Safety Nets of the Poor Zentrum für Entwicklungsforschung (ZEF), Bonn, October 1999, pp. 30.
No. 20	Ajay Mahal, Vivek Srivastava, Deepak Sanan	Decentralization and Public Sector Delivery of Health and Education Services: The Indian Experience Zentrum für Entwicklungsforschung (ZEF), Bonn, January 2000, pp. 77.
No. 21	M. Andreini, N. van de Giesen, A. van Edig, M. Fosu, W. Andah	Volta Basin Water Balance Zentrum für Entwicklungsforschung (ZEF), Bonn, March 2000, pp. 29.
No. 22	Susanna Wolf, Dominik Spoden	Allocation of EU Aid towards ACP-Countries Zentrum für Entwicklungsforschung (ZEF), Bonn, March 2000, pp. 59.

No. 23	Uta Schultze	Insights from Physics into Development Processes: Are Fat Tails Interesting for Development Research? Zentrum für Entwicklungsforschung (ZEF), Bonn, March 2000, pp. 21.
No. 24	Joachim von Braun, Ulrike Grote, Johannes Jütting	Zukunft der Entwicklungszusammenarbeit Zentrum für Entwicklungsforschung (ZEF), Bonn, March 2000, pp. 25.
No. 25	Oded Stark, You Qiang Wang	A Theory of Migration as a Response to Relative Deprivation Zentrum für Entwicklungsforschung (ZEF), Bonn, March 2000, pp. 16.
No. 26	Doris Wiesmann, Joachim von Braun, Torsten Feldbrügge	An International Nutrition Index – Successes and Failures in Addressing Hunger and Malnutrition Zentrum für Entwicklungsforschung (ZEF), Bonn, April 2000, pp. 56.
No. 27	Maximo Torero	The Access and Welfare Impacts of Telecommunications Technology in Peru Zentrum für Entwicklungsforschung (ZEF), Bonn, June 2000, pp. 30.
No. 28	Thomas Hartmann- Wendels Lukas Menkhoff	Could Tighter Prudential Regulation Have Saved Thailand's Banks? Zentrum für Entwicklungsforschung (ZEF), Bonn, July 2000, pp. 40.
No. 29	Mahendra Dev	Economic Liberalisation and Employment in South Asia Zentrum für Entwicklungsforschung (ZEF), Bonn, August 2000, pp. 82.
No. 30	Noha El-Mikawy, Amr Hashem, Maye Kassem, Ali El-Sawi, Abdel Hafez El-Sawy, Mohamed Showman	Institutional Reform of Economic Legislation in Egypt Zentrum für Entwicklungsforschung (ZEF), Bonn, August 2000, pp. 72.
No. 31	Kakoli Roy, Susanne Ziemek	On the Economics of Volunteering Zentrum für Entwicklungsforschung (ZEF), Bonn, August 2000, pp. 47.
No. 32	Assefa Admassie	The Incidence of Child Labour in Africa with Empirical Evidence from Rural Ethiopia Zentrum für Entwicklungsforschung (ZEF), Bonn, October 2000, pp. 61.
No. 33	Jagdish C. Katyal, Paul L.G. Vlek	Desertification – Concept, Causes and Amelioration Zentrum für Entwicklungsforschung (ZEF), Bonn, October 2000, pp. 65.

No. 34	Oded Stark	On a Variation in the Economic Performance of Migrants by their Home Country's Wage Zentrum für Entwicklungsforschung (ZEF), Bonn, October 2000, pp. 10.
No. 35	Ramón Lopéz	Growth, Poverty and Asset Allocation: The Role of the State Zentrum für Entwicklungsforschung (ZEF), Bonn, March 2001, pp. 35.
No. 36	Kazuki Taketoshi	Environmental Pollution and Policies in China's Township and Village Industrial Enterprises Zentrum für Entwicklungsforschung (ZEF), Bonn, March 2001, pp. 37.
No. 37	Noel Gaston, Douglas Nelson	Multinational Location Decisions and the Impact on Labour Markets Zentrum für Entwicklungsforschung (ZEF), Bonn, May 2001, pp. 26.
No. 38	Claudia Ringler	Optimal Water Allocation in the Mekong River Basin Zentrum für Entwicklungsforschung (ZEF), Bonn, May 2001, pp. 50.
No. 39	Ulrike Grote, Stefanie Kirchhoff	Environmental and Food Safety Standards in the Context of Trade Liberalization: Issues and Options Zentrum für Entwicklungsforschung (ZEF), Bonn, June 2001, pp. 43.
No. 40	Renate Schubert, Simon Dietz	Environmental Kuznets Curve, Biodiversity and Sustainability Zentrum für Entwicklungsforschung (ZEF), Bonn, October 2001, pp. 30.
No. 41	Stefanie Kirchhoff, Ana Maria Ibañez	Displacement due to Violence in Colombia: Determinants and Consequences at the Household Level Zentrum für Entwicklungsforschung (ZEF), Bonn, October 2001, pp. 45.
No. 42	Francis Matambalya, Susanna Wolf	The Role of ICT for the Performance of SMEs in East Africa – Empirical Evidence from Kenya and Tanzania Zentrum für Entwicklungsforschung (ZEF), Bonn, December 2001, pp. 30.
No. 43	Oded Stark, Ita Falk	Dynasties and Destiny: On the Roles of Altruism and Impatience in the Evolution of Consumption and Bequests Zentrum für Entwicklungsforschung (ZEF), Bonn, December 2001, pp. 20.
No. 44	Assefa Admassie	Allocation of Children's Time Endowment between Schooling and Work in Rural Ethiopia Zentrum für Entwicklungsforschung (ZEF), Bonn, February 2002, pp. 75.

No. 45	Andreas Wimmer, Conrad Schetter	Staatsbildung zuerst. Empfehlungen zum Wiederaufbau und zur Befriedung Afghanistans. (German Version) State-Formation First. Recommendations for Reconstruction and Peace-Making in Afghanistan. (English Version) Zentrum für Entwicklungsforschung (ZEF), Bonn, April 2002, pp. 27.
No. 46	Torsten Feldbrügge, Joachim von Braun	Is the World Becoming A More Risky Place? – Trends in Disasters and Vulnerability to Them – Zentrum für Entwicklungsforschung (ZEF), Bonn, May 2002, pp. 42
No. 47	Joachim von Braun, Peter Wobst, Ulrike Grote	"Development Box" and Special and Differential Treatment for Food Security of Developing Countries: Potentials, Limitations and Implementation Issues Zentrum für Entwicklungsforschung (ZEF), Bonn, May 2002, pp. 28
No. 48	Shyamal Chowdhury	Attaining Universal Access: Public-Private Partnership and Business-NGO Partnership Zentrum für Entwicklungsforschung (ZEF), Bonn, June 2002, pp. 37
No. 49	L. Adele Jinadu	Ethnic Conflict & Federalism in Nigeria Zentrum für Entwicklungsforschung (ZEF), Bonn, September 2002, pp. 45
No. 50	Oded Stark, Yong Wang	Overlapping Zentrum für Entwicklungsforschung (ZEF), Bonn, August 2002, pp. 17
No. 51	Roukayatou Zimmermann, Matin Qaim	Projecting the Benefits of Golden Rice in the Philippines Zentrum für Entwicklungsforschung (ZEF), Bonn, September 2002, pp. 33
No. 52	Gautam Hazarika, Arjun S. Bedi	Schooling Costs and Child Labour in Rural Pakistan Zentrum für Entwicklungsforschung (ZEF), Bonn October 2002, pp. 34
No. 53	Margit Bussmann, Indra de Soysa, John R. Oneal	The Effect of Foreign Investment on Economic Development and Income Inequality Zentrum für Entwicklungsforschung (ZEF), Bonn, October 2002, pp. 35
No. 54	Maximo Torero, Shyamal K. Chowdhury, Virgilio Galdo	Willingness to Pay for the Rural Telephone Service in Bangladesh and Peru Zentrum für Entwicklungsforschung (ZEF), Bonn, October 2002, pp. 39
No. 55	Hans-Dieter Evers, Thomas Menkhoff	Selling Expert Knowledge: The Role of Consultants in Singapore's New Economy Zentrum für Entwicklungsforschung (ZEF), Bonn, October 2002, pp. 29

No. 56	Qiuxia Zhu Stefanie Elbern	Economic Institutional Evolution and Further Needs for Adjustments: Township Village Enterprises in China Zentrum für Entwicklungsforschung (ZEF), Bonn, November 2002, pp. 41
No. 57	Ana Devic	Prospects of Multicultural Regionalism As a Democratic Barrier Against Ethnonationalism: The Case of Vojvodina, Serbia's "Multiethnic Haven" Zentrum für Entwicklungsforschung (ZEF), Bonn, December 2002, pp. 29
No. 58	Heidi Wittmer Thomas Berger	Clean Development Mechanism: Neue Potenziale für regenerative Energien? Möglichkeiten und Grenzen einer verstärkten Nutzung von Bioenergieträgern in Entwicklungsländern Zentrum für Entwicklungsforschung (ZEF), Bonn, December 2002, pp. 81
No. 59	Oded Stark	Cooperation and Wealth Zentrum für Entwicklungsforschung (ZEF), Bonn, January 2003, pp. 13
No. 60	Rick Auty	Towards a Resource-Driven Model of Governance: Application to Lower-Income Transition Economies Zentrum für Entwicklungsforschung (ZEF), Bonn, February 2003, pp. 24
No. 61	Andreas Wimmer Indra de Soysa Christian Wagner	Political Science Tools for Assessing Feasibility and Sustainability of Reforms Zentrum für Entwicklungsforschung (ZEF), Bonn, February 2003, pp. 34
No. 62	Peter Wehrheim Doris Wiesmann	Food Security in Transition Countries: Conceptual Issues and Cross-Country Analyses Zentrum für Entwicklungsforschung (ZEF), Bonn, February 2003, pp. 45
No. 63	Rajeev Ahuja Johannes Jütting	Design of Incentives in Community Based Health Insurance Schemes Zentrum für Entwicklungsforschung (ZEF), Bonn, March 2003, pp. 27
No. 64	Sudip Mitra Reiner Wassmann Paul L.G. Vlek	Global Inventory of Wetlands and their Role in the Carbon Cycle Zentrum für Entwicklungsforschung (ZEF), Bonn, March 2003, pp. 44
No. 65	Simon Reich	Power, Institutions and Moral Entrepreneurs Zentrum für Entwicklungsforschung (ZEF), Bonn, March 2003, pp. 46
No. 66	Lukas Menkhoff Chodechai Suwanaporn	The Rationale of Bank Lending in Pre-Crisis Thailand Zentrum für Entwicklungsforschung (ZEF), Bonn, April 2003, pp. 37

No. 67	Ross E. Burkhart Indra de Soysa	Open Borders, Open Regimes? Testing Causal Direction between Globalization and Democracy, 1970–2000 Zentrum für Entwicklungsforschung (ZEF), Bonn, April 2003, pp. 24
No. 68	Arnab K. Basu Nancy H. Chau Ulrike Grote	On Export Rivalry and the Greening of Agriculture – The Role of Eco-labels Zentrum für Entwicklungsforschung (ZEF), Bonn, April 2003, pp. 38
No. 69	Gerd R. Rücker Soojin Park Henry Ssali John Pender	Strategic Targeting of Development Policies to a Complex Region: A GIS-Based Stratification Applied to Uganda Zentrum für Entwicklungsforschung (ZEF), Bonn, May 2003, pp. 41
No. 70	Susanna Wolf	Private Sector Development and Competitiveness in Ghana Zentrum für Entwicklungsforschung (ZEF), Bonn, May 2003, pp. 29
No. 71	Oded Stark	Rethinking the Brain Drain Zentrum für Entwicklungsforschung (ZEF), Bonn, June 2003, pp. 17
No. 72	Andreas Wimmer	Democracy and Ethno-Religious Conflict in Iraq Zentrum für Entwicklungsforschung (ZEF), Bonn, June 2003, pp. 17
No. 73	Oded Stark	Tales of Migration without Wage Differentials: Individual, Family, and Community Contexts Zentrum für Entwicklungsforschung (ZEF), Bonn, September 2003, pp. 15
No. 74	Holger Seebens Peter Wobst	The Impact of Increased School Enrollment on Economic Growth in Tanzania Zentrum für Entwicklungsforschung (ZEF), Bonn, October 2003, pp. 25
No. 75	Benedikt Korf	Ethnicized Entitlements? Property Rights and Civil War in Sri Lanka Zentrum für Entwicklungsforschung (ZEF), Bonn, November 2003, pp. 26
No. 76	Wolfgang Werner	Toasted Forests – Evergreen Rain Forests of Tropical Asia under Drought Stress Zentrum für Entwicklungsforschung (ZEF), Bonn, December 2003, pp. 46
No. 77	Appukuttannair Damodaran Stefanie Engel	Joint Forest Management in India: Assessment of Performance and Evaluation of Impacts Zentrum für Entwicklungsforschung (ZEF), Bonn, October 2003, pp. 44

No. 78	Eric T. Craswell Ulrike Grote Julio Henao Paul L.G. Vlek	Nutrient Flows in Agricultural Production and International Trade: Ecology and Policy Issues Zentrum für Entwicklungsforschung (ZEF), Bonn, January 2004, pp. 62
No. 79	Richard Pomfret	Resource Abundance, Governance and Economic Performance in Turkmenistan and Uzbekistan Zentrum für Entwicklungsforschung (ZEF), Bonn, January 2004, pp. 20
No. 80	Anil Markandya	Gains of Regional Cooperation: Environmental Problems and Solutions Zentrum für Entwicklungsforschung (ZEF), Bonn, January 2004, pp. 24
No. 81	Akram Esanov, Martin Raiser, Willem Buiter	Gains of Nature's Blessing or Nature's Curse: The Political Economy of Transition in Resource-Based Economies Zentrum für Entwicklungsforschung (ZEF), Bonn, January 2004, pp. 22
No. 82	John M. Msuya Johannes P. Jütting Abay Asfaw	Impacts of Community Health Insurance Schemes on Health Care Provision in Rural Tanzania Zentrum für Entwicklungsforschung (ZEF), Bonn, January 2004, pp. 26
No. 83	Bernardina Algieri	The Effects of the Dutch Disease in Russia Zentrum für Entwicklungsforschung (ZEF), Bonn, January 2004, pp. 41
No. 84	Oded Stark	On the Economics of Refugee Flows Zentrum für Entwicklungsforschung (ZEF), Bonn, February 2004, pp. 8
No. 85	Shyamal K. Chowdhury	Do Democracy and Press Freedom Reduce Corruption? Evidence from a Cross Country Study Zentrum für Entwicklungsforschung (ZEF), Bonn, March2004, pp. 33
No. 86	Qiuxia Zhu	The Impact of Rural Enterprises on Household Savings in China Zentrum für Entwicklungsforschung (ZEF), Bonn, May 2004, pp. 51
No. 87	Abay Asfaw Klaus Frohberg K.S.James Johannes Jütting	Modeling the Impact of Fiscal Decentralization on Health Outcomes: Empirical Evidence from India Zentrum für Entwicklungsforschung (ZEF), Bonn, June 2004, pp. 29

No. 88	Maja B. Micevska Arnab K. Hazra	The Problem of Court Congestion: Evidence from Indian Lower Courts Zentrum für Entwicklungsforschung (ZEF), Bonn, July 2004, pp. 31
No. 89	Donald Cox Oded Stark	On the Demand for Grandchildren: Tied Transfers and the Demonstration Effect Zentrum für Entwicklungsforschung (ZEF), Bonn, September 2004, pp. 44
No. 90	Stefanie Engel Ramón López	Exploiting Common Resources with Capital-Intensive Technologies: The Role of External Forces Zentrum für Entwicklungsforschung (ZEF), Bonn, November 2004, pp. 32
No. 91	Hartmut Ihne	Heuristic Considerations on the Typology of Groups and Minorities Zentrum für Entwicklungsforschung (ZEF), Bonn, December 2004, pp. 24
No. 92	Johannes Sauer Klaus Frohberg Heinrich Hockmann	Black-Box Frontiers and Implications for Development Policy – Theoretical Considerations Zentrum für Entwicklungsforschung (ZEF), Bonn, December 2004, pp. 38
No. 93	Hoa Ngyuen Ulrike Grote	Agricultural Policies in Vietnam: Producer Support Estimates, 1986–2002 Zentrum für Entwicklungsforschung (ZEF), Bonn, December 2004, pp. 79
No. 94	Oded Stark You Qiang Wang	Towards a Theory of Self-Segregation as a Response to Relative Deprivation: Steady-State Outcomes and Social Welfare Zentrum für Entwicklungsforschung (ZEF), Bonn, December 2004, pp. 25
No. 95	Oded Stark	Status Aspirations, Wealth Inequality, and Economic Growth Zentrum für Entwicklungsforschung (ZEF), Bonn, February 2005, pp. 9
No. 96	John K. Mduma Peter Wobst	Village Level Labor Market Development in Tanzania: Evidence from Spatial Econometrics Zentrum für Entwicklungsforschung (ZEF), Bonn, January 2005, pp. 42
No. 97	Ramon Lopez Edward B. Barbier	Debt and Growth Zentrum für Entwicklungsforschung (ZEF), Bonn March 2005, pp. 30
No. 98	Hardwick Tchale Johannes Sauer Peter Wobst	Impact of Alternative Soil Fertility Management Options on Maize Productivity in Malawi's Smallholder Farming System Zentrum für Entwicklungsforschung (ZEF), Bonn August 2005, pp. 29

No. 99	Steve Boucher Oded Stark J. Edward Taylor	A Gain with a Drain? Evidence from Rural Mexico on the New Economics of the Brain Drain Zentrum für Entwicklungsforschung (ZEF), Bonn October 2005, pp. 26
No. 100	Jumanne Abdallah Johannes Sauer	Efficiency and Biodiversity – Empirical Evidence from Tanzania Zentrum für Entwicklungsforschung (ZEF), Bonn November 2005, pp. 34
No. 101	Tobias Debiel	Dealing with Fragile States – Entry Points and Approaches for Development Cooperation Zentrum für Entwicklungsforschung (ZEF), Bonn December 2005, pp. 38
No. 102	Sayan Chakrabarty Ulrike Grote Guido Lüchters	The Trade-Off Between Child Labor and Schooling: Influence of Social Labeling NGOs in Nepal Zentrum für Entwicklungsforschung (ZEF), Bonn February 2006, pp. 35
No. 103	Bhagirath Behera Stefanie Engel	Who Forms Local Institutions? Levels of Household Participation in India's Joint Forest Management Program Zentrum für Entwicklungsforschung (ZEF), Bonn February 2006, pp. 37
No. 104	Roukayatou Zimmermann Faruk Ahmed	Rice Biotechnology and Its Potential to Combat Vitamin A Deficiency: A Case Study of Golden Rice in Bangladesh Zentrum für Entwicklungsforschung (ZEF), Bonn March 2006, pp. 31
No. 105	Adama Konseiga	Household Migration Decisions as Survival Strategy: The Case of Burkina Faso Zentrum für Entwicklungsforschung (ZEF), Bonn April 2006, pp. 36
No. 106	Ulrike Grote Stefanie Engel Benjamin Schraven	Migration due to the Tsunami in Sri Lanka – Analyzing Vulnerability and Migration at the Household Level Zentrum für Entwicklungsforschung (ZEF), Bonn April 2006, pp. 37
No. 107	Stefan Blum	East Africa: Cycles of Violence, and the Paradox of Peace Zentrum für Entwicklungsforschung (ZEF), Bonn April 2006, pp. 42
No. 108	Ahmed Farouk Ghoneim Ulrike Grote	Impact of Labor Standards on Egyptian Exports with Special Emphasis on Child Labor Zentrum für Entwicklungsforschung (ZEF), Bonn April 2006, pp. 50
No. 109	Oded Stark	Work Effort, Moderation in Expulsion, and Illegal Migration Zentrum für Entwicklungsforschung (ZEF), Bonn May 2006, pp. 11

No. 110	Oded Stark C. Simon Fan	International Migration and "Educated Unemployment" Zentrum für Entwicklungsforschung (ZEF), Bonn June 2006, pp. 19
No. 111	Oded Stark C. Simon Fan	A Reluctance to Assimilate Zentrum für Entwicklungsforschung (ZEF), Bonn October 2006, pp. 12
No. 112	Martin Worbes Evgeniy Botman Asia Khamzina Alexander Tupitsa Christopher Martius John P.A. Lamers	Scope and Constraints for Tree Planting in the Irrigated Landscapes of the Aral Sea Basin: Case Studies in Khorezm Region, Uzbekistan Zentrum für Entwicklungsforschung (ZEF), Bonn December 2006, pp. 49
No. 113	Oded Stark C. Simon Fan	The Analytics of Seasonal Migration Zentrum für Entwicklungsforschung (ZEF), Bonn March 2007, pp. 16
No. 114	Oded Stark C. Simon Fan	The Brain Drain, "Educated Unemployment," Human Capital Formation, and Economic Betterment Zentrum für Entwicklungsforschung (ZEF), Bonn July 2007, pp. 36
No. 115	Franz Gatzweiler Anke Reichhuber Lars Hein	Why Financial Incentives Can Destroy Economically Valuable Biodiversity in Ethiopia Zentrum für Entwicklungsforschung (ZEF), Bonn August 2007, pp. 14
No. 116	Oded Stark C. Simon Fan	Losses and Gains to Developing Countries from the Migration of Educated Workers: An Overview of Recent Research, and New Reflections Zentrum für Entwicklungsforschung (ZEF), Bonn August 2007, pp. 14
No. 117	Aimée Hampel-Milagrosa	Social Capital, Ethnicity and Decision-Making in the Philippine Vegetable Market Zentrum für Entwicklungsforschung (ZEF), Bonn September 2007, pp. 74
No. 118	Oded Stark C. Simon Fan	Rural-to-Urban Migration, Human Capital, and Agglomeration Zentrum für Entwicklungsforschung (ZEF), Bonn December 2007, pp. 25
No. 119	Arnab K. Basu Matin Qaim	Pricing, Distribution and Adoption of Genetically Modified Seeds under Alternative Information Regimes Zentrum für Entwicklungsforschung (ZEF), Bonn December 2007, pp. 32
No. 120	Oded Stark Doris A. Behrens Yong Wang	On the Evolutionary Edge of Migration as an Assortative Mating Device Zentrum für Entwicklungsforschung (ZEF), Bonn February 2008, pp. 19

No. 121	Nancy H. Chau Rolf Färe	Shadow Pricing Market Access: A Trade Benefit Function Approach Zentrum für Entwicklungsforschung (ZEF), Bonn January 2008, pp. 42
No. 122	Nicolas Gerber	Bioenergy and Rural development in developing Countries: a Review of Exsiting Studies Zentrum für Entwicklungsforschung (ZEF), Bonn June 2008, pp. 58
No. 123	Seid Nuru Holger Seebens	The Impact of Location on Crop Choice and Rural Livelihood: Evidences from Villages in Northern Ethiopia Zentrum für Entwicklungsforschung (ZEF), Bonn July 2008, pp. 27
No. 124	Anik Bhaduri, Nicostrato Perez and Jens Liebe	Scope and Sustainability of Cooperation in Transboundary Water Sharing of the Volta River Zentrum für Entwicklungsforschung (ZEF), Bonn September 2008, pp. 28
No. 125	Arnab K. Basu and Robert L. Hicks	Label Performance and the Willingness to Pay for Fair Trade Coffee: A Cross-National Perspective Zentrum für Entwicklungsforschung (ZEF), Bonn October 2008, pp. 22
No. 126	Prof. Dr. habil. Michael Bohnet	Chinas langer Marsch zur Umweltrevolution Umweltprobleme und Umweltpolitik der Chinesischen Volksrepublik Zentrum für Entwicklungsforschung (ZEF), Bonn October 2008, pp. 22
No. 127	Nicolas Gerber Manfred van Eckert Thomas Breuer	The Impacts of Biofuel Production on Food Prices: a review Zentrum für Entwicklungsforschung (ZEF), Bonn December 2008, pp.19
No. 128	Oded Stark and Doris A. Behrens	An Evolutionary Edge of Knowing Less (or: On the "Curse" of Global Information) Zentrum für Entwicklungsforschung (ZEF), Bonn March 2009, pp.21
No. 129	Daniel W. Tsegai, Teresa Linz, Julia Kloos	Economic analysis of water supply cost structure in the Middle Olifants sub-basin of South Africa Zentrum für Entwicklungsforschung (ZEF), Bonn April 2009, pp.20
No. 130	Teresa Linz, Daniel W. Tsegai	Industrial Water Demand analysis in the Middle Olifants sub-basin of South Africa: The case of Mining Zentrum für Entwicklungsforschung (ZEF), Bonn April 2009, pp.27

No. 131	Julia Kloos Daniel W. Tsegai	Preferences for domestic water services in the Middle Olifants sub-basin of South Africa Zentrum für Entwicklungsforschung (ZEF), Bonn May 2009, pp.23
No. 132	Anik Bhaduri Utpal Manna Edward Barbier Jens Liebe	Cooperation in Transboundary Water Sharing under Climate Change Zentrum für Entwicklungsforschung (ZEF), Bonn June 2009, pp. 33
No. 133	Nicolas Gerber	Measuring Biodiversity – an axiomatic evaluation of measures based on genetic data Zentrum für Entwicklungsforschung (ZEF), Bonn June 2009, pp. 26
No. 134	Oded Stark	Reasons for Remitting Zentrum für Entwicklungsforschung (ZEF), Bonn August 2009, pp. 15
No. 135	Oded Stark Walter Hyll Doris A. Behrens	Gauging the potential for social unrest Zentrum für Entwicklungsforschung (ZEF), Bonn September 2009, pp.14

ISSN: 1436-9931

The papers can be ordered free of charge from: Zentrum für Entwicklungsforschung (ZEF) Center for Development Research Walter-Flex-Str. 3 D – 53113 Bonn, Germany

Phone: +49-228-73-1861 Fax: +49-228-73-1869 E-Mail: zef@uni-bonn.de http://www.zef.de